



Q Search

Home Data Catalog governor.pa.gov COVID-19 Spatial Data ~ Other 🚱 🎔 🗈 🛛 Sign Ir

2020 Primary Election

Mail Ballot Application Statistics



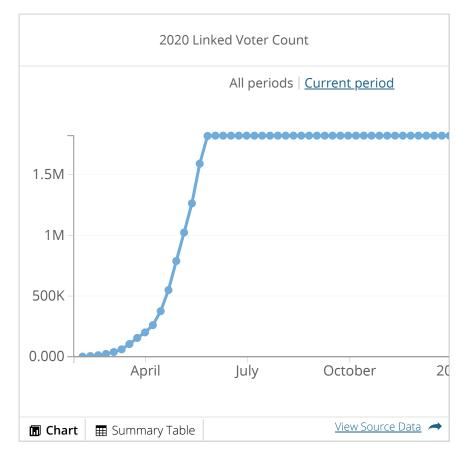
Count of Approved Mail Ballot Applications

Once county election officials have reviewed and approved an application, the mail ballot application is linked to a valid voter record in the county.

This chart demonstrates the current count of individual voters who have requested a mail ballot.

2020 Linked Voter Count
1.82M
2/1/20 to today
View measure

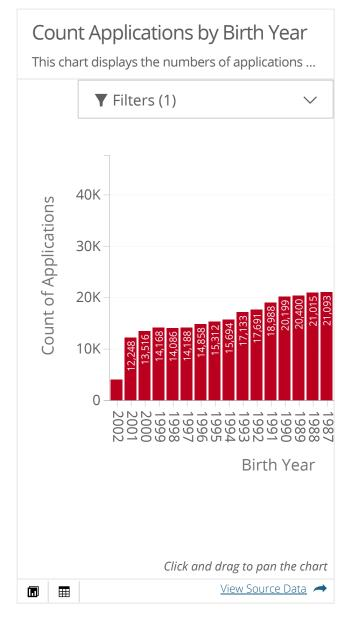




Historic Levels

County election officials are working hard to ensure all voters who have requested a mail ballot have an opportunity to vote by mail. To date, more than 18x the number of mail ballot applications have been submitted for the 2020 primary election as compared to the 2016 primary election.

This chart summarizes the week-by-week total across the Commonwealth. If you allow your cursor to hover over the chart, a fly out will display with the aggregate total for each week.



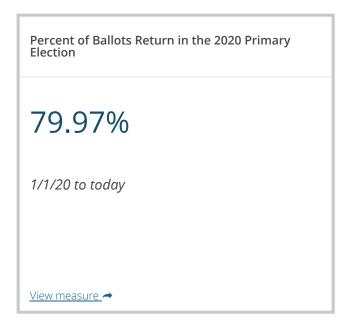
Ballots for All Age Groups

This chart demonstrates a distribution of ballot requests by birth year. To date, more than 60% of ballot requests have come from individuals 55 years of age or older. You may click and drag to pan the chart to the left for more information. If you allow your cursor to hover over the birth year bar, a fly out will display with the total mail ballot applications for each year.



County Distribution

Curious to know which counties have the greatest volume of mail ballot applications this election? *This chart displays distribution of current ballot requests by county.* You may click and drag to pan the chart to the right for more information. If you allow your cursor to hover over the county bar, a fly out will display with the total mail ballot applications.



Count of Applications 250K 200K 150K 100K 50K 0 IONTG ORK HESTEF HIGH ZERNE PHIN IBER. **County Name** Click and drag to pan the chart View Source Data 🔿

Counts of Applications by County

As an application is approved and linked to the ...

Ballots Returned

Present







https://data.pa.gov/stories/s/Voting-in-PA/fcj6-chys/